THE DEVELOPMENT OF A RASPBERRY-PI BASED COLOURIMETER FOR HIGH THROUGHPUT ANALYSIS OF

PLANT NUTRIENTS IN WATER AND SOIL UTILISING ZEOLITE-MODIFIED OPTICAL SENSORS



Vullnet Veseli^{1,2}, Erjona Mulaj^{1,2}, Salma Bertata², Ernesto Saiz², Albana Veseli¹, Vladimir Zholobenko², Aleksandar Radu²

¹University of Pristina Hasan Prishtina, Prishtinë, Kosovo, ²Keele University, United Kingdom ST5 5BG.



INTRODUCTION

- Raspberry-Pi based Digital Colourimeter
- Ionophore based optical sensor (optodes)
- Possibility of using zeolites instead of traditional ionexchangers



EXPERIMENTAL

 The selective optode membranes were prepared using the following chemicals: chromoionophore II, ion exchanger KTpClPB (or NaX), potassium ionophore I (valinomycin), PVC, and DOS.



RESULTS

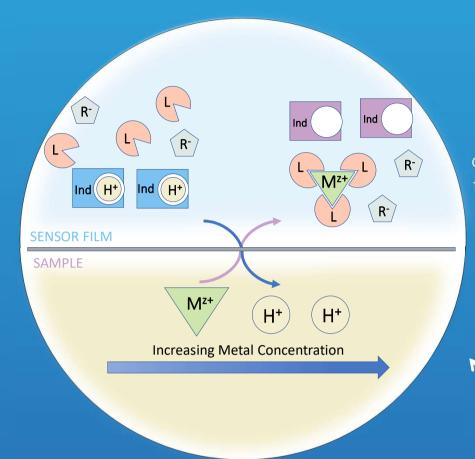
- Optodes are based on bulk extraction equilibria into a hydrophobic water-immiscible film
- An optical signal is typically enabled by the presence of a secondary ionophore (chromoionophore)
- Calibration of PiSENS was performed by using fully protonated and fully deprotonated optodes as boundary conditions required by our very own python code



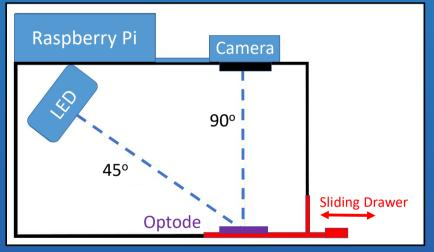
CONCLUSIONS

- Inexpensive, portable, and easy-touse digital colourimeter with high spatiotemporal resolution
- Replacing the common ion exchanger with zeolites requires improvement in sensor design and composition

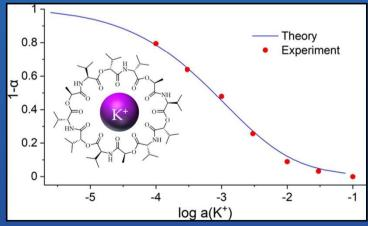
vullnet.veseli1@student.uni-pr.edu



Schematic representation of the ion-exchange process triggered upon the increase of the analyte ion concentration. Where R is the ion-exchanger, L is the ionophore and Ind is the chromoionophore.




The optode is securely placed on a drawer that can be slid into the 3D-printed box. Within the box, a diffusive LED is placed to shine the light at a 45° angle to the optode. Raspberry Pi's camera is placed on top of the box with its lens protruding into the box at a 90° angle to the optode.



is of valinomycin ionophore.

log a(K⁺)
Calibration curve of K⁺ in water samples, α
is dissociation constant and the structure

Using an in-house spin-coating device (3,500 rpm) an aliquot ($^{\sim}60\mu$ L) of the "cocktail" was cast onto cover glass pieces (18mm x18mm).





Several sensors with different wt% of NaX zeolite have been made instead of commonly used ion exchangers (close-up microscopic pictures of zeolites inside optodes)